# CLEAN HANDS ARE HEALING HANDS

A presentation created by Northeast Ohio Neighborhood Health Services, Inc. for NEON Clinical Staff to promote good hand hygiene in patient care.



Feel Good

# **Good Hand Hygiene**

• To ensure compliance with Joint Commission National Patient Safety Goal 7a, before and after patient contact, we must:

> Wash our hands; or

Use alcohol-based hand sanitizers

because

"Clean Hands Are Healing Hands"



Feel Good.

## **Goals of this Presentation**

- Educate NEON clinical staff as to when to wash hands
- Educate as to correct hand hygiene technique
- Test proficiency in proper hand hygiene practice
- Promote consistency in hand hygiene practice for NEON staff

#### **Facts about Hand Hygiene**

- Improved adherence to hand hygiene (i.e. handwashing or use of alcohol-based hand rubs) has been shown to terminate outbreaks of infection in healthcare facilities
- Reduces the transmission of antimicrobial resistant organisms (e.g., methicillin-resistant Staphylococcus aureus)
- Reduces overall infection rates

#### **Infection Control Hand Sanitizing**

- A waterless hand sanitizer can clean a healthcare worker's hands in a fraction of the time it takes to wash them with soap and water.
- According to the CDC, studies have shown that these products can reduce the number of bacteria on the hands as well as, if not more effectively than, handwashing.

# Hand Hygiene

#### When:

- Before and after direct patient contact (e.g., taking blood pressures)
- When hands have been potentially soiled with moist body substances
- Whenever a clinical policy/procedure requires handwashing
- After handling potentially contaminated articles
- Following personal hygiene (e.g., blowing nose, use of toilet)

## Hand Hygiene

#### When:

- Before preparing/handling sterile objects
- Before and after eating
- After glove removal, if gloves contacted moist body substances
- Before use of gloves if contact with mucous membranes, non-intact skin or sterile body sites is anticipated

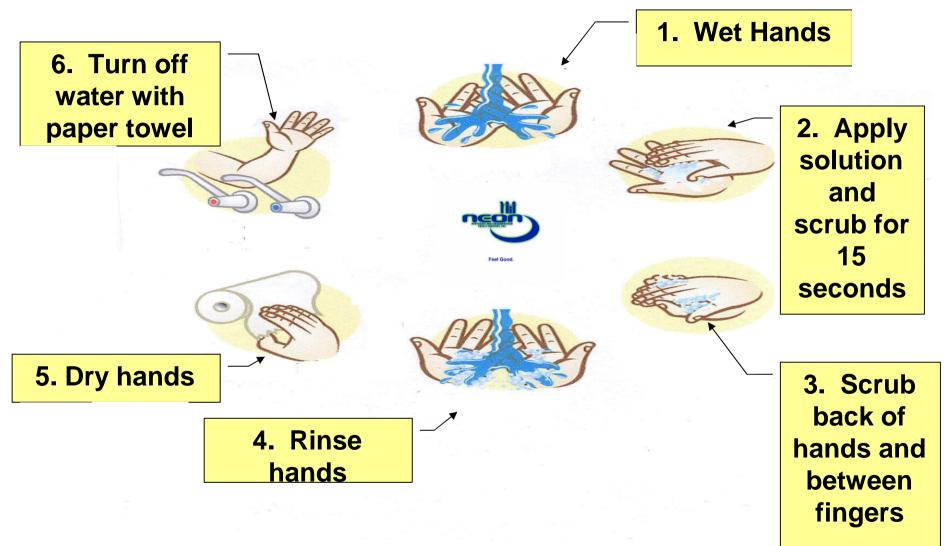
#### How to Wash Hands

- When time and soap and water are available:
  - Wash hands with friction for a total of at least
    <u>15 seconds</u> (pay particular attention to under fingernails and between fingers)
  - Rinse well
  - Blot hands dry with paper towel
  - Use a dry paper towel to turn off hand operated faucet
  - Apply hand lotion periodically throughout the day, as needed

#### How to Sanitize Hands

- When using alcohol-based handrub (if hands **not** visibly contaminated):
  - Apply enough product in palm to thoroughly cover hands
  - Rub hands together briskly until dry
  - No rinsing required. No towels needed.

# **Handwashing Steps**



#### **1. Wet Your Hands**




# 2. Apply solution and scrub for at least 15 seconds



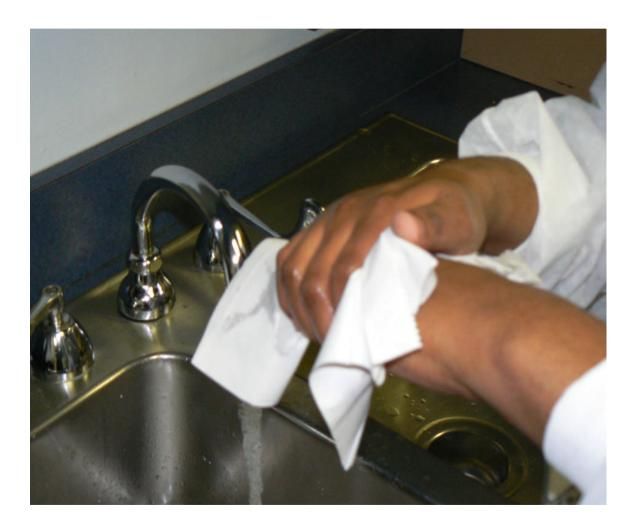
# 3. Scrub back of hands, wrists, between fingers & under fingernails




#### 4. Rinse hands thoroughly




## 5. Dry With Paper Towel



#### 6. Turn Off Water with Paper Towel or Foot Control



### **Use Foot Control if Available**



#### **Use of Hand Sanitizer**



# **Use of Hand Sanitizer**

- Apply solution to palm of one hand and rub hands together
- Thoroughly wet hands with solution.
- Allow hands to dry completely before gloving
- Wash with soap and water after 5 uses of alcohol based sanitizer.
- Alcohol based handrubs reduce the number of organisms on the skin, are fast acting and cause less irritation.

# CDC says: natural nails must be less than 1/4 inch! no artificial nails! no jewelry!



## **Demonstrating Consistency**

- Periodic random surveys will be performed on patients quarterly
  - Patients will be asked if they observed the staff person wash their hands at the appropriate times
- Joint Commission syle tracers will be performed at random intervals
- Sanitizer and soap supply consumption will be monitored.
- Feedback on how WE are doing will emphasize our low level of tolerance for inconsistency or non compliance.



### Test

#### 1. Hand hygiene refers to...

- A. Handwashing using plain soap and water
- B. Using an antiseptic hand rub
- C. Handwashing using antimicrobial soap and water
- D. All of the above

# 2. Hands should be washed with soap and water after...

- a. Two uses of alcohol based hand sanitizer
- b. Five uses of alcohol based hand sanitizer
- c. Each use of alcohol based hand sanitizer
- d. None of the above

3. Alcohol hand sanitizer may be used if hands are not visibly soiled...

True False

#### 4. Fingernails should be less than...

- a. 1/8 inch in length
- b. 1/4 inch in length
- c. 1/2 inch in length
- c. none of the above

# 5. Which is not true of improved hand hygiene...

- a. has been shown to terminate outbreaks of infection in healthcare facilities
- b. reduces the transmission of antimicrobial organisms (e.g. methicillin resistant Staphylococcus aureus)
- c. reduces overall infection rates
- d. is practiced only after direct patient contact

# 6. Hands should be washed after taking a patients blood pressure...

True

False

# 7. Hands should be dried before gloving following washing with soap and water...

True

False

#### 8. When using alcohol hand sanitizer...

- a. rub hands briskly
- b. allow hands to completely air dry before gloving
- c. thoroughly wet hands with solution
- d. all of the above

#### 9. Improved hand hygiene is a Joint Commission National Patient Safety Goal...

True

False

#### 10. Artificial nails are acceptable if kept under 1/2 inches in length...

True

False

### Hand Hygiene Test

Name: \_\_\_\_\_

Date:\_\_\_\_\_ Department:\_\_\_\_\_

You can print this page to serve as your answer sheet.

Please circle correct answers.

1.	a b c d	6. True	False
2.	a b c d	7. True	False
9.	True False	8. a b c	d
4.	a b c d	9. True	False
5.	a b c d	10. True	False

Name of Staff Observer, who witnessed you performing hand-washing

technique:\_\_\_\_\_

# **Proof of Competency**

In order to show competency in Hand Hygiene, providers are to do the following:

- Complete the test and send (or fax or inter dice mail) it to your respective Clinical Director
- Name of Staff Observer, who witnessed you performing proper hand væshing technique
  - (Please note that a Staff Observer can be any other person on our clinical staff who will attest that you performed the 6 Steps described in this presentation)

#### Resources

http://www.cdc.gov/mmwr/PDF/rr/rr5116.pdf

#### **Questions?**

Please contact your Clinical Director.



Thank You for being part of our healing process.

"Clean Hands are Healing Hands"